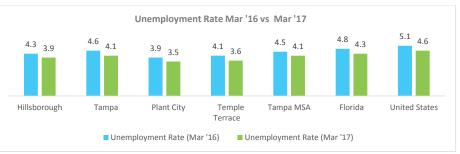


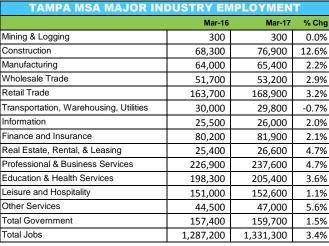
ECONOMIC INDICATORS

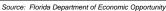
March 2017











BUILDING PERMITS (Hillsborough County)					
	Mar-16	Mar-17	% Chg		
Single Family Homes (monthly)	595	731	22.9%		
Single Family Homes (YTD)	1,418	1,794	26.5%		

Source: U.S. Census Bureau

RESIDENTIAL UTILITIES (Hillsborough County)				
	Mar-16	Mar-17	% Chg	
Active Meters	541,760	555,926	2.6%	

Source: Tampa Electric Company

RENTAL RATES (Multi-Family)					
	Mar-16	Mar-17	% Chg		
Hillsborough County	\$1,187	\$1,255	5.7%		
Tampa MSA	\$1.191	\$1.210	1.6%		

Source: Zillow Research

REAL ESTATE (Residential)				
Mar-16 Mar-17 %				
Closed Single-Family Home Sales	1,615	1,833	13.5%	
Average Sales Price	\$256,581	\$283,204	10.4%	

Source: Greater Tampa Associates of Realtors (GTAR), Hillsborough County



% Share of Major Industry Employment Mar'17	■ Mining & Logging
	■ Construction
12% 6% 5%	■ Manufacturing
4%	Wholesale Trade
11%	13% Retail Trade
15%	Transportation, Warehousing, Utilities Information Finance and Insurance Real Estate, Rental, & Leasing Professional & Business Services Education & Health Services Leisure and Hospitality Other Services Total Government

TOURISM DEVELOPMENT TAX				
	Mar-16	Mar-17	% Chg	
Tax Collected	\$3,335,126	\$3,399,062	1.9%	
Collected YTD	\$8,073,865	\$8,531,361	5.7%	

Source: Hillsborough County Tax Collector

EXPORT ACTIVITY			
	Mar-16	Mar-17	% Chg
Port Tampa Bay	\$149,800,000	\$190,100,000	26.9%

Source: Census Bureau FT920

CONSUMER ACTIVITY (Hillsborough County)				
	Mar-16	Mar-17	% Chg	
Gross Sales	\$5,687,790,075	\$5,787,112,837	1.7%	
Taxable Sales	\$2,096,971,077	\$2,104,677,419	0.4%	

Source: Florida Department of Revenue

AIRPORT ACTIVITY				
	Mar-16	Mar-17	% Chg	
Total Passengers	1,970,018	1,979,244	0.5%	
Total Cargo (lbs.)	21,811,807	24,359,717	11.7%	

Source: Tampa International Airport

SEAPORT ACTIVITY				
	2015 FY	2016 FY	% Chg	
Cruise Passengers	867,114	813,800	-6.1%	
Total Bulk & General Cargo*	14,619,400	14,190,889	-2.9%	
Containers TEU	56,742	49,716	-12.4%	

^{*}Net Tons is the Unit of Measure/Source: Tampa Port Authority Source: Tampa Port Authority Data as of 11-07-16