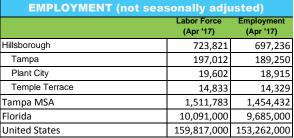
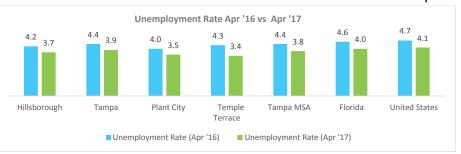


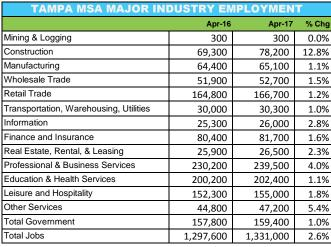
ECONOMIC INDICATORS

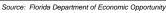
April 2017











BUILDING PERMITS (Hillsborough County)				
	Apr-16	Apr-17	% Chg	
Single Family Homes (monthly)	530	575	8.5%	
Single Family Homes (YTD)	1,948	2,369	21.6%	

Source: U.S. Census Bureau

RESIDENTIAL UTILITIES (Hillsborough County)				
	Apr-16	Apr-17	% Chg	
Active Meters	542,690	554,680	2.2%	

Source: Tampa Electric Company

RENTAL RATES (Multi-Family)				
	Apr-16	Apr-17	% Chg	
Hillsborough County	\$1,199	\$1,295	8.0%	
Tampa MSA	\$1,195	\$1,250	4.6%	

Source: Zillow Research

REAL ESTATE (Residential)				
Apr-16 Apr-17 % (
Closed Single-Family Home Sales	1,706	1,651	-3.2%	
Average Sales Price	\$260,786	\$275,842	5.8%	

Source: Greater Tampa Associates of Realtors (GTAR), Hillsborough County



% Share of Major Industry Employment Apr'17	■ Mining & Logging
	■ Construction
12% 6% 5%	■ Manufacturing
4%	Wholesale Trade
12%	Retail Trade
2% 2%	Transportation, Warehousing, UtilitiesInformation
15% 6%	Finance and Insurance
2%	Real Estate, Rental, & Leasing
18%	■ Professional & Business Services
	■ Education & Health Services
	Leisure and Hospitality
	Other Services
	■ Total Government

TOURISM DEVELOPMENT TAX				
	Apr-16	Apr-17	% Chg	
Tax Collected	\$3,576,430	\$3,592,105	0.4%	
Collected YTD	\$11,650,295	\$12,123,466	4.1%	

Source: Hillsborough County Tax Collector

EXPORT ACTIVITY			
	Apr-16	Apr-17	% Chg
Port Tampa Bay	\$120,200,000	\$199,000,000	65.6%

Source: Census Bureau FT920

CONSUMER ACTIVITY (Hillsborough County)				
	Apr-16	Apr-17	% Chg	
Gross Sales	\$5,796,662,970	\$7,204,320,672	24.3%	
Taxable Sales	\$2,310,214,496	\$2,460,335,553	6.5%	

Source: Florida Department of Revenue

AIRPORT ACTIVITY				
	Apr-16	Apr-17	% Chg	
Total Passengers	1,704,689	1,799,519	5.6%	
Total Cargo (lbs.)	20,950,091	21,668,338	3.4%	

Source: Tampa International Airport

SEAPORT ACTIVITY				
	2015 FY	2016 FY	% Chg	
Cruise Passengers	867,114	813,800	-6.1%	
Total Bulk & General Cargo*	14,619,400	14,190,889	-2.9%	
Containers TEU	56,742	49,716	-12.4%	

^{*}Net Tons is the Unit of Measure/Source: Tampa Port Authority Source: Tampa Port Authority Data as of 11-07-16